# **2022 COMMUNITY SNAPSHOT**



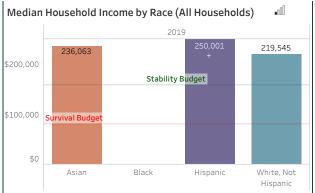
Sources

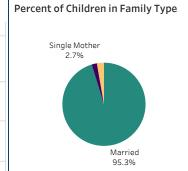





# **FAMILIES & SOCIOECONOMICS (2019)**

The Median Income for Families with Children under 18 in Blind Brook is \$250,001+.





#### Population with Broadband Internet Access by Race



#### Rent Burdened Households



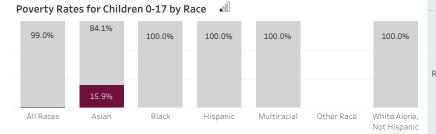


#### Population Living in Poverty/Low Income - All Ages

The Poverty Threshold in 2019 for a Household of Four was \$26,172.



In poverty: People in households with an income below the Poverty Threshold Low Income: People in households with an income 100% to 200% of the Poverty Threshold



### Find child & youth homelessness data at wca4kids.org/homelessdashboard

#### Delayed or No Prenatal Care by Municipality (%)

The percentage of infants with delayed or no prenatal care is not available at the school district level. The list below shows rates by the municipalities found within the school district.

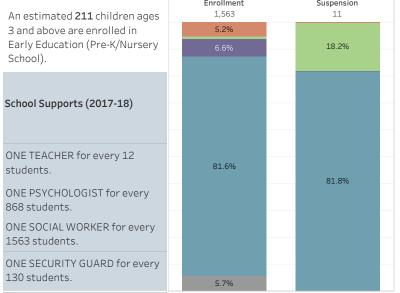
30.9% Rye Brook (V)

# **EDUCATION** (Various)

#### Early Education (2019)

## Enrollment vs. Suspension (2017-18)





## 4 Yr High School Graduation Rate (August 2021)

