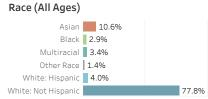
2022 COMMUNITY SNAPSHOT

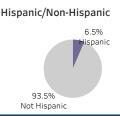
There are **9,300** residents in **Irvington**.

Sources



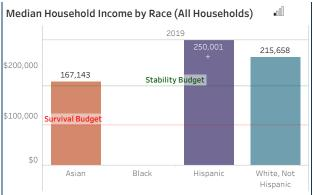


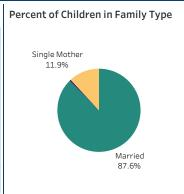





FAMILIES & SOCIOECONOMICS (2019)

The Median Income for Families with Children under 18 in Irvington is \$216,875.





Population with Broadband Internet Access by Race









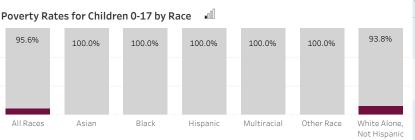
Population Living in Poverty/Low Income - All Ages

The Poverty Threshold in 2019 for a Household of Four was \$26,172.

100.0%



In poverty: People in households with an income below the Poverty Threshold Low Income: People in households with an income 100% to 200% of the Poverty Threshold



81.3%

Find child & youth homelessness data at wca4kids.org/homelessdashboard

Delayed or No Prenatal Care by Municipality (%)

The percentage of infants with delayed or no prenatal care is not available at the school district level. The list below shows rates by the municipalities found within the school district.



EDUCATION (Various)

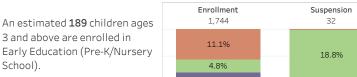
100.0%

Early Education (2019)

School).

95.6%

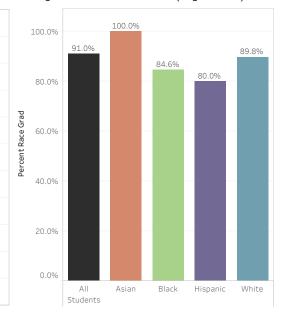
Enrollment vs. Suspension (2017-18)



70.7%

Hispanio

4 Yr High School Graduation Rate (August 2021)



School Supports (2017-18)

ONE TEACHER for every 10 students.

ONE PSYCHOLOGIST for every 291 students.

ONE SOCIAL WORKER for every 1744 students.

No Security Guards Reported.