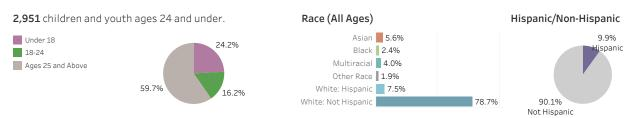
Children's Champion

2022 COMMUNITY SNAPSHOT

There are **7,315** residents in **Briarcliff Manor**.

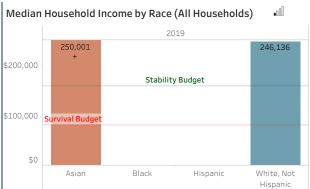
Sources

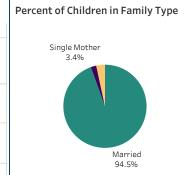





FAMILIES & SOCIOECONOMICS (2019)

The Median Income for Families with Children under 18 in Briarcliff Manor is \$250,001+.





Population with Broadband Internet Access by Race



Rent Burdened Households



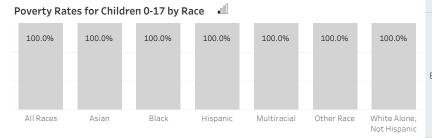


Population Living in Poverty/Low Income - All Ages

The Poverty Threshold in 2019 for a Household of Four was \$26,172.



In poverty: People in households with an income below the Poverty Threshold Low Income: People in households with an income 100% to 200% of the Poverty Threshold



Find child & youth homelessness data at wca4kids.org/homelessdashboard

Delayed or No Prenatal Care by Municipality (%)

The percentage of infants with delayed or no prenatal care is not available at the school district level. The list below shows rates by the municipalities found within the school district.

27.3% Briarcliff Manor (V)

EDUCATION (Various)

Early Education (2019)

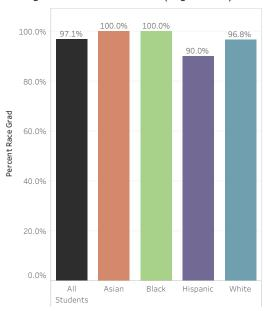
Enrollment vs. Suspension (2017-18)

71.0%

75.0%

Enrollment Suspension An estimated 218 children ages 3 and above are enrolled in 8.3% Early Education (Pre-K/Nursery School).

4 Yr High School Graduation Rate (August 2021)



School Supports (2017-18)

ONE TEACHER for every 10 students.

ONE PSYCHOLOGIST for every 478 students.

ONE SOCIAL WORKER for every 1435 students.

No Security Guards Reported.